MOBILTELEFON SIGNALFORSTERKER Nikrans NS500-GSM+4G-PRO





Anrop/GSM / 3G / 4G/LTE

Dekningsområde: 500 m²

Frequency bandwidth of 900, 800, 1800, 2600 MHz

⊖ https://www.myamplifiers.no/repeater-5/

SPESIFIKASJONER

Dekningsområde: 500 m²

Opplinkfrekvens: 880~915MHz & 832-862MHz &

1710-1785 & 2500-2570MHz MHz

Inngangsfrekvens: 791-821 & 935-960 & 1805-1880

& 2620-2690 MHz

Opplinkvinning: 60 dB

Nedlinkvinning: 65 dB

Strømforsyning: Input AC90~264V,output DC12V/3A

Fungerer i temperaturer på °C: -25/+55

IP-Code: IP40

Fuktighet: 5 - 95 %

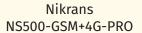
Størrelse (mm): 210 × 145 × 44

Forsterkerens vekt: 2.3 kg

dBm: 13 dBm

PACKAGE







Innendørs antenner / Utendørs antenner



Kabler



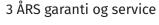
Strømforsyning



User Manual













Safety for Human Health



Conformity to CE and RoHS standarts



Full pakke klar til bruk



Full duplex mode (improvement of outcoming and incoming signal)



Chat med oss



info@myamplifiers.no



+18885740580 (Salg)



PRODUCT DESCRIPTION



ORDER NOW



Chat med oss



info@myamplifiers.no



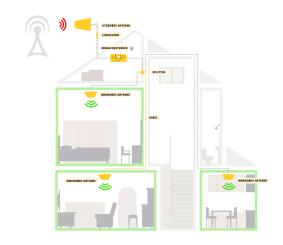
<u>+18885740580</u> (Salg)



INSTALLATION SCHEME

- 1. Find the best position of an outdoor antenna (on the roof/ outside the window where your mobile phone displays 2-3 bars of mobile coverage). Choose the best direction of the antenna it's recommended to direct it towards the nearest GSM base station. Keep the outdoor antenna away from the high-frequency aerial, metal net, high-voltage cable or transformer. Be aware of avoiding lightning strikes and thunder.
- 2. Mount the mobile repeater and indoor antenna inside the building. The indoor antenna should be fixed on the ceiling, make sure that it's installed at least 2m above the ground. Search for the best position to make mobile signal be spread all over the area. In order to avoid interference, the indoor antenna should be at least 5m away from the outdoor antenna.
- 3. After identifying the position of the outdoor antenna, the repeater and the indoor antenna, attach the interface of the outdoor antenna to the BS side and of the indoor antenna to the MS side of the repeater and fasten tightly.
- 4. Connect the power adaptor only after both antennas are mounted correctly.
- 5. If the indicator light is on, the installation has been completed successfully.

We strongly recommend the customers getting prior authorization for using signal booster equipment from the local administration or network provider. The usage of mobile boosters without proper approval may lead to liability.



ORDER NOW



Chat med oss



info@myamplifiers.no



